


THIRD QUARTER 2023

Magnus Nordin, Managing Director
Petter Hjertstedt, CFO
7 November 2023





Q3 2023 Highlights

Exploration & appraisal highlights

- Block 56 extended well test (EWT) on Al Jumd concluded production data being incorporated into the ongoing field development planning
- Exploration phase on Block 56 extended to 28 December 2024
- Menna prospect on Block 56 planned for exploration drilling in December
- South Fahd prospect selected as first target for exploration drilling on Block 58. Drilling of Kunooz-1
 expected in early 2024

Production

Production of 8,486 bopd (8,994 bopd in Q2-23) from Blocks 3&4

Financials

- Cash flow from operations of MUSD 14.8 (25.7)
- Cash and cash equivalents of MUSD 27.7 (33.9)

One of the largest acreage holders in Oman

EPSA/Licences (operated Blocks in bold)	Working Interest %	Award/ Acquisition	Phase	Expiry	Partners (operator in bold)
Blocks 3&4	30%	2007	Production	2040	CCED, Tethys Oil, Mitsui
Block 49	100%	2017	1st exploration	2023	Tethys Oil
Block 56	65%	2019	2nd exploration	2024	Tethys Oil, Medco, Biyaq, Intaj
Block 58	100%	2020	1st exploration	2024	Tethys Oil

Block 49

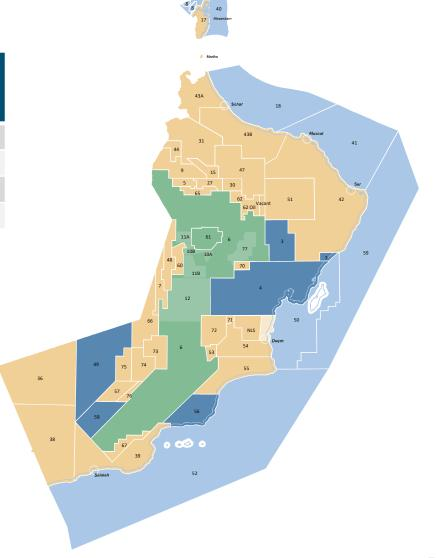
- 2019: Acquired 299 km 2D and 253 km² 3D seismic
- 2021: Drilled Thameen-1 exploration well

Block 56

- 2022: Drilled 1 exploration well and 4 appraisal wells
- 2022: Acquired 2,000 km² of 3D seismic
- 2023: Extended well test of Al Jumd discovery concluded

Block 58

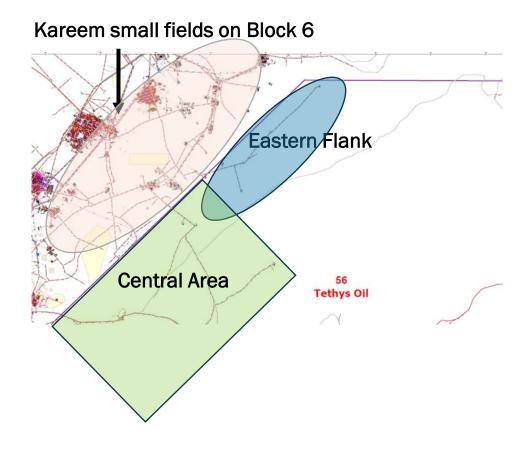
- Acquired 450 km² of 3D seismic in 2021
- Drilling of Kunooz-1 expected early 2024





Block 56 – The way forward

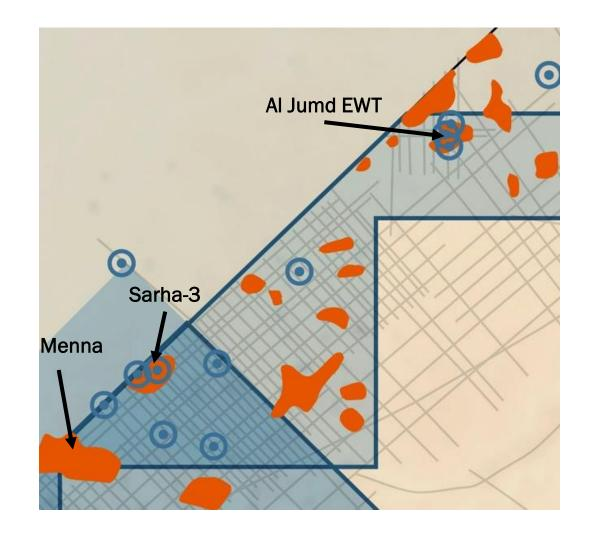
- MEM has approved extension of the current exploration phase to allow completion of EWT and appraisal & evaluation. Licence will expire 28 December 2024
- Continued work on maturing Central Area leads into prospects
- Near term focus on the Eastern Flank
- Work on field development plan ongoing
- Work is being done to allow for Block 56 to be included in 2023 Reserves and Resources report





Block 56 - Eastern Flank

- Al Jumd discovery EWT produced 29,096 barrels of oil in Q3-23, test results suggest commercial potential
- The 2,000km² 3D seismic acquired in 2022 covers both the southern extent of the Al Jumd trend and the Central Area
- Several leads and prospects identified along the western block border
- Menna prospect planned to be drilled in Q4
- Sarha-3 is planned to resume testing in Q4





Block 58 - High-potential exploration drilling in 2024

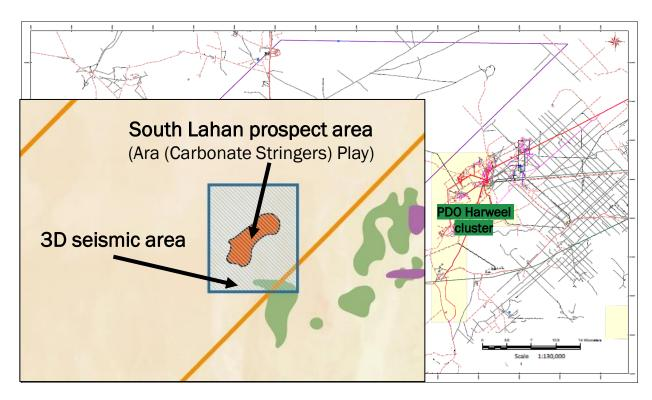
Fahd

- South Fahd prospect, Kunooz ("Gift"), approved as location for first exploration drilling
 - Unrisked prospective resource potential of 123 mmbo (Pmean)
- Tender for drilling rig ongoing

South Lahan

- Prospect maturation of the 450 km² 3D seismic completed
- Several drillable prospects identified

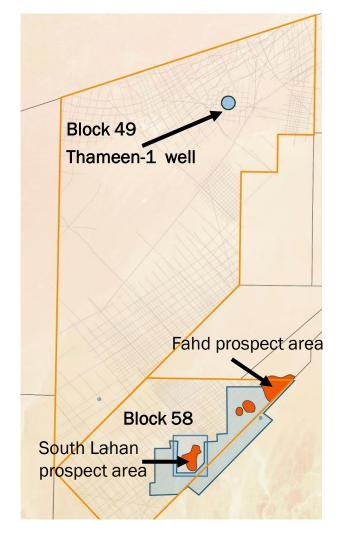
Farmout discussion ongoing with a select group of companies





Block 49 - Thameen-1 re-entry and re-test

- Indicated >30-metre hydrocarbon bearing zone in the Hasirah sandstone formation when tested in 2021
- Continued preparations for re-testing, tendering process ongoing
- Updated timeline and plan of action once evaluation of the tender is completed

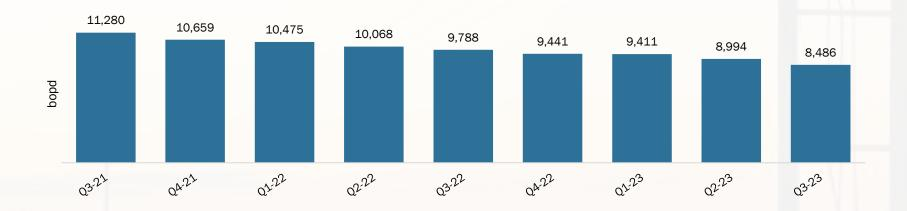







Production on Blocks 3&4

- Five development wells and one appraisal well was drilled in Q3
- Production of 8,486 bopd in Q3-23 (Q2-23: 8,994)
- Production for the full year 2023 is expected to be 8,800 9,000 bopd

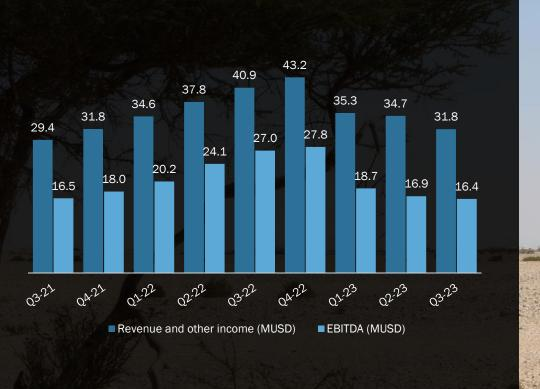




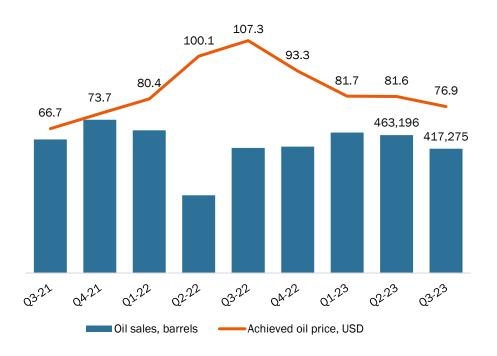
Financial highlights for Q3 2023

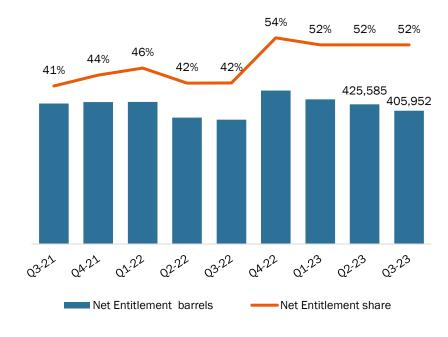


- Revenue and other income: MUSD 31.8 (34.7)
- EBITDA: MUSD 16.4 (16.9)
- Investments in oil & gas properties: 21.1 (21.4)
- Free Cash Flow: MUSD -6.1 (4.0)
- Repurchase of shares: MUSD 0.1 (0.3)
 - 25,000 shares in Q3
- Net Cash: MUSD 27.7 (33.9)



Lower Achieved oil price and volumes in Q3-23



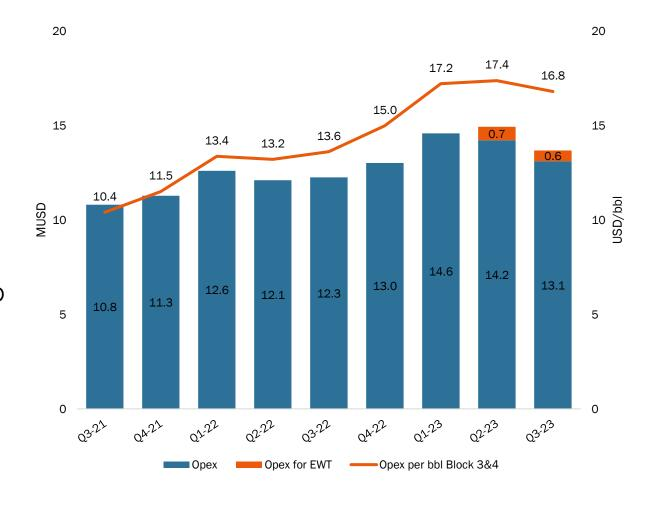


- Achieved oil price in Q3-23 was USD 76.9 per barrel vs USD 81.6 in Q2-23
- Revenues from oil sales was MUSD 32.7, down 13% as a result of lower volumes and Achieved oil price
- Overlift of 11,323 barrels compared to entitlement in Q3-23
- Net Entitlement barrels decreased due to lower production vs Q2-23 Net entitlement share unchanged at 52% of production
- Recoverable cost in the quarter exceeding the cost oil allowance resulting in a Cost Pool of MUSD 17.2 (10.5)



Q3-23 Opex decline

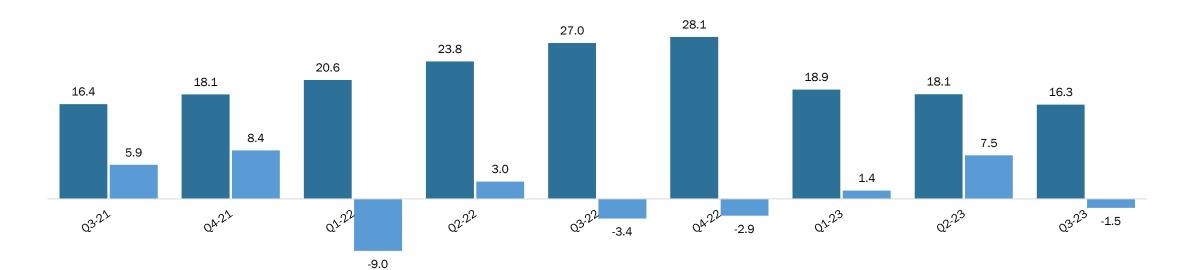
- Q3-23 total operating expenditure decreased to MUSD 13.7 (14.9) and includes the extended well test of MUSD 0.6
- Excluding the extended well test costs operating expenditure amounted to USD 13.1 (14.2), a decrease of 8 percent
- Opex per barrel (not including EWT) amounted to USD 16.8 (17.4) due to decrease in operating expenses





Cash flow reflecting production and price trend

- Cash flow from operations declining Q3-23 compared to Q2-23 on lower production and Achieved oil price
- Negative contribution from working capital MUSD -1.5 (MUSD 7.5)



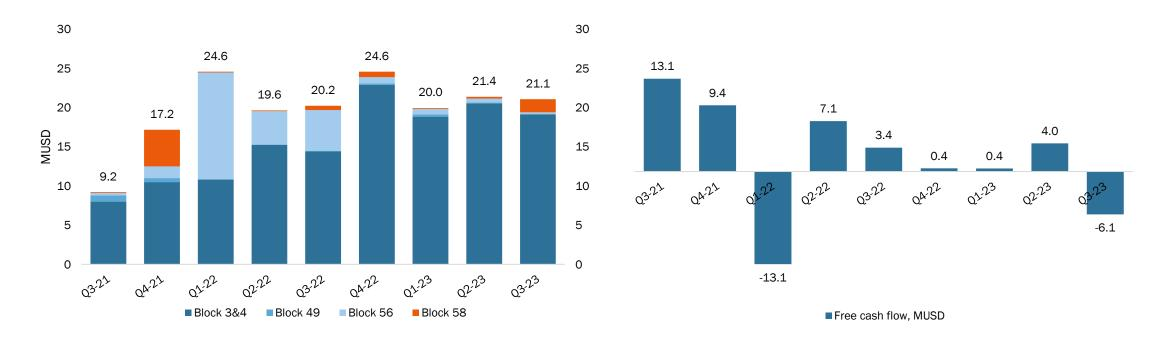
■ Cash flow from operations before change in working capital, MUSD

■ Change in working capital, MUSD



Continued investment on Blocks 3&4 impacting cash flow

- Total investments in Oil & Gas properties in Q3-23 amounted to MUSD 21.1 (MUSD 21.4)
- Low expenditures in operated Blocks (49, 56 and 58) ahead of more active Q4 2023
- Free cash flow Q2-23 of MUSD -6.1 (4.0)





Revised FY 2023 guidance

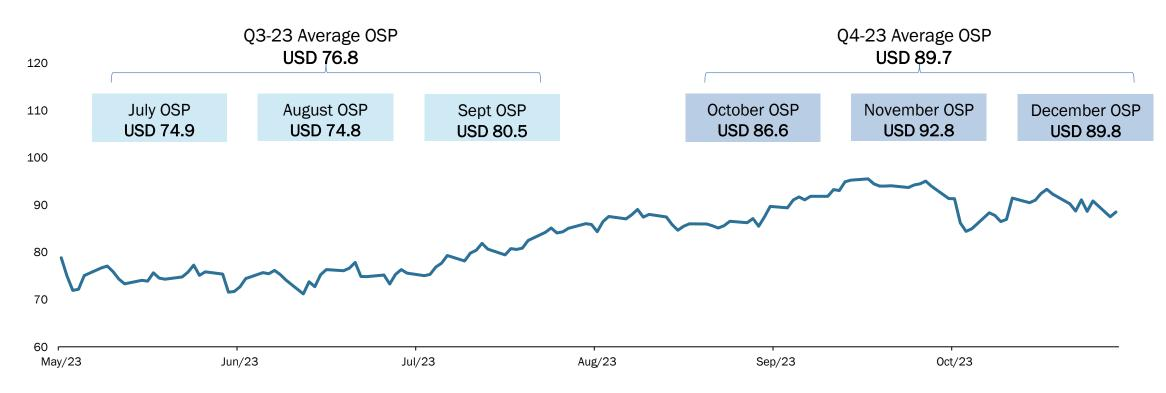
- Production expected to be 8,800 9,000 for FY-23
 - (9,000 (+/- 200) barrels of oil per day)
- Operating expenditures expected to be USD 17.5 (+/- 0.5) per barrel
 - (USD 17.0 (+/- 0.5) per barrel)
- Investments in oil & gas assets for a total of MUSD 81-86
 - (MUSD 85-95)
- Investments will be financed by cash flow and available cash

	Investments, MUSD	Comments		
Block 3&4	70-75 (72-75)	Revision primarily driven by lower seismic spending and release of fourth rig		
Block 49	0.6 (0.3)	Thameen-1 re-entry & re-test tender delay		
Block 56	6.3 (8.0)	One exploration well on the Menna prospect on the Al Jumd trend		
Block 58	2.5 (2.5)	Fahd exploration well pushed to 2024		
Total	81-86 (85-95)			



OSPs in Q3-23 and Q4-23

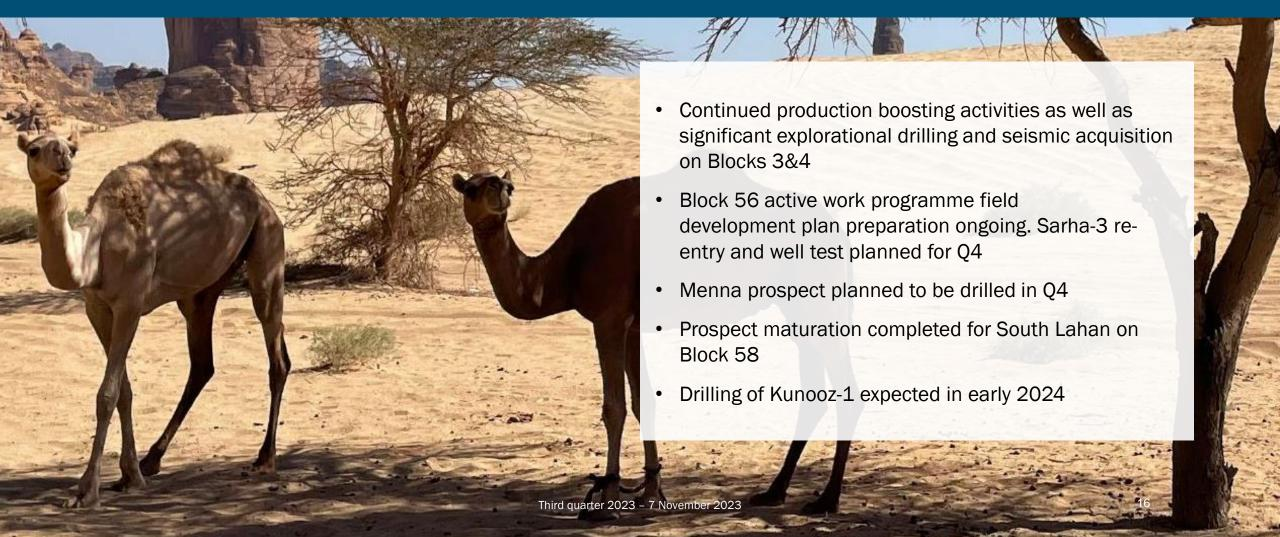
- Relatively lower OSP in Q3-23 due to the oil price correction in April and May
- Strong recovery for Q4-23, with average OSP advancing to USD/bbl 89.7







Outlook





Thank you for your time!

Financial Calendar 2023 & 2024

- Year-end report 2023 (January December 2023) on 6 February 2024
- Report for the first quarter 2024 (January March 2024) on 7 May 2024
- Report for the second quarter 2024 (January June 2024) on 6 August 2024
- Report for the third quarter 2024 (January September) on 5 November 2024

Important notice

This presentation and the information contained herein is being presented by the Company.

This presentation and the information contained herein do not constitute an offer to sell or invitation to purchase or subscribe for any securities, commodities or instruments or related derivatives, nor do they constitute an offer or commitment to lend, syndicate or arrange a financing, underwrite or purchase or act as an agent or advisor or in any other capacity with respect to any transaction, or commit capital, or to participate in any trading strategies, and they do not constitute any legal, regulatory, accounting or tax advice to the recipient.

This presentation does not purport to be all-inclusive or to contain all the information that prospective investors may desire in analysing and deciding whether or not to hold or transact in the Company's shares. This document was prepared solely for informational purposes. Recipients of this presentation must rely on their own examination of the legal, taxation, financial and other consequences of any possible holding or transaction involving the Company's shares or other securities, including the merits and risks involved. Recipients should not treat the contents of this presentation as advice relating to legal, taxation or other matters and are advised to consult their own professional advisors concerning the acquisition, holding or disposal of shares or other securities in the Company.

This document was prepared and the analyses contained in it based, in part, on certain assumptions made by and information obtained from the Company, its directors, officers, employees, agents and/or affiliates. In addition, certain information contained in this presentation has been obtained from third parties and published sources prepared by such third parties that the Company has deemed to be relevant. However, neither the Company nor any of its affiliates, officers, employees or agents accepts or assumes any responsibility, obligation or liability (whether direct or indirect, in contract, tort or otherwise) and makes no representation or warranty, express or implied, for the contents of this presentation or any oral information provided in connection herewith, including its accuracy, completeness or verification for any other statement made or purported to be made by any of them, or on their behalf. Nothing in this presentation is, or shall be relied upon as, a representation or promise made, whether as to the past, present or future.

This presentation contains forward-looking statements that reflect the Company's current views with respect to certain future events and potential financial performance. Although the Company believes that the expectations reflected in such forward-looking statements are reasonable, no assurance can be given that such expectations will materialise. Accordingly, results could differ materially from those set out in the forward-looking statements as a result of various factors, whether or not outside the control of the Company. To the extent that this presentation contains opinions, estimates, forecasts or other forward looking statements, no guarantees or undertakings that these are correct or complete are given by the Company or any of its members, advisors, officers or employees or any other person. Forecasts and assumptions which are subject to economic and competitive uncertainty are outside such person's control and no guarantee can be given that projected results will be achieved or that outcomes will correspond with forecasts. You should not place undue reliance on the forward-looking statements. Forward-looking statements speak only at the date of this document and the Company does not undertake any obligation to publicly update or revise any information contained herein. Information in this presentation may be changed, added to or corrected without advance notification.

This document may contain terms, phrases and trademarks that are proprietary and the Company recognizes and acknowledges that all trademarks are copyrighted, belonging to their respective owners.

This presentation as well as any other information provided by or on behalf of the Company shall be governed by Swedish law. Any dispute, controversy or claim arising out of or in connection with such information or related matters shall be finally settled by arbitration in accordance with the Arbitration Rules of the Arbitration Institute of the Stockholm Chamber of Commerce. The place of arbitration shall be Stockholm and the language to be used in the arbitration proceedings shall be English.





Tethys Oil AB (publ) Hovslagargatan 5B SE -111 48 Stockholm Sweden Phone: +46 8 505 947 00 Fax: +46 8 505 947 99 E-mail: info@tethysoil.com For investor relations inquiries: IR@tethysoil.com



Supporting slides



Evolution of Cash Balance

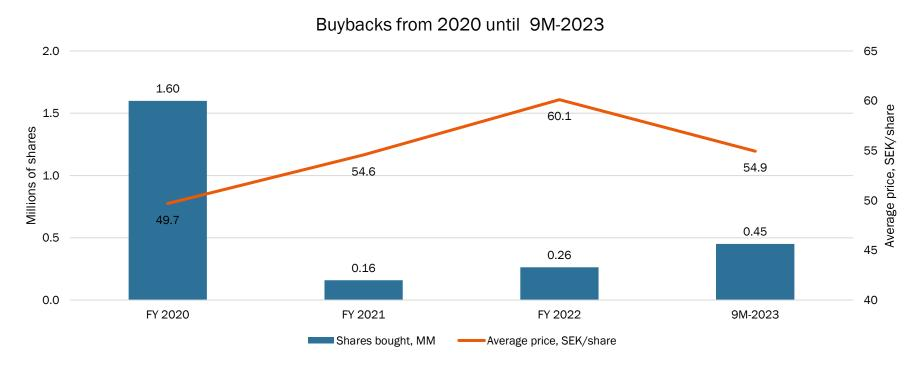
- Cash Balance of MUSD 27.7 as of September 2023
- MUSD 0.1 returned to shareholders in Q3-23





3.6% of issued shares in treasury after buybacks

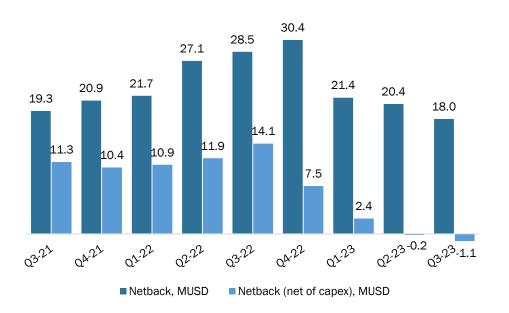
- A new buyback program was authorised by the AGM 2023 with a limit of up to 10% of outstanding shares
- In total **451,550 shares** have been purchased in 9M-23
- As of 30 September 2023, Tethys Oil holds treasury shares in the amount of 1,189,901 shares (3.6% of shares outstanding)
- In the **beginning of October** 338,000 warrants from the 2020 warrants programme were exercised, resulting in the issue of **402,220 new shares**.

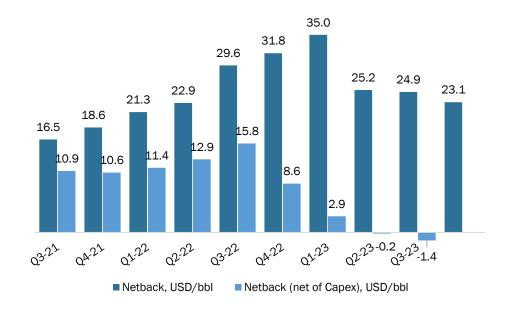




Netback trend impacted by lower oil prices

- The lower oil price and production resulted in a slight decline in the Netback
- Netback (net of capex) was negative in spite of decreased investments in oil and gas assets
- The trend is mainly a result of expenditure exceeding cost oil allowance

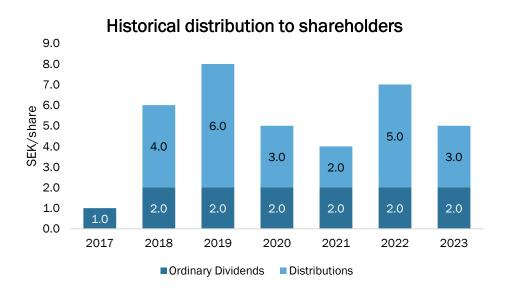






Dividends and redemptions

- The AGM approved the distribution of dividends of SEK 2.0 per share (2021: SEK 2.0) and extraordinary distribution of SEK 3.0 per share (2021: SEK 5.0) by way of redemption
- Redemptions, SEK 3.0 per share
 - Record date for split: 25 May
 - Paid in June
- Ordinary dividends, SEK 2.0 per share
 - Record date: 13 November
 - Payment: On or about 16 November



2023 Distribution to shareholders



