

#### Tethys Oil Q3 2019 5 November 2019



# Q3-19 Summary

- 13,053
- 49
- 56



# Q3-19 Highlights

#### 13,053 - Record production from Blocks 3&4 following:

- continued fine tuning of primarily the Ulfa facility
- successful drilling of production wells on Shahd field
- maintenance work on the older fields

#### Block 49

- One drillable prospect identified
- A first exploration well planned to be spudded in first half 2020

#### Block 56

 20% farm in into an Block 56 - an appraisal opportunity with excellent exploration potential

#### Blocks 3&4

- Exploration well Yusr-1 has completed drilling encountered oil shows but experienced some difficulties during drilling and testing operations. To be re-tested
- Exploration well Maather-1 spudded



# Q3-19 Financial highlights

	Q3-19	Q2-19	Q3-18	FY-18
Revenue and other income, MUSD	40.7	41.3	42.3	157.3
EBITDA, MUSD	26.6	27.9	30.1	106.6
Operating result, MUSD	14.5	16.4	18.5	60.7
Ave. selling price, USD/bbl	65.4	67.8	74.3	70.5
Opex, USD/bbl	10.1	10.2	10.1	10.7
Ave. daily production, bbl	13,053	12,881	11,857	11,767

- Continued strong financial results in Q3-19 following:
  - record production
  - stable oil price
  - stable opex
- Net cash position of MUSD 71.9
- Second installment of SEK 1.00 payable in November



### Distributions to shareholders continues

 The record date for the second instalment: 18 Nov 2019 (last days of trading in the share incl. the right to receive dividends is 14 Nov 2019. Payment date 21 Nov 2019)

SEK/share (Payment year)	2019	2018	2017	2016	2015
Ordinary dividend	2.00	2.00	1.00	1.00	1.00
Extraordinary distribution	6.00	4.00	-	3.00	2.00
Total	8.00	6.00	1.00	4.00	3.00
Dividend yield at announcement	11%	10%	1%	7%	4%

- 2019: An ordinary dividend of SEK 2.00 per share (2018: SEK 2.00), to be paid in two instalments of SEK 1,00 per share. One paid in May 2019, one to be paid in November 2019
- 2019: An extraordinary distribution of SEK 6.00 by way of a mandatory share redemption programme paid in June (2018: SEK 4.00)
- Tethys Oil will have distributed about MUSD 80 to the shareholders 2015-2019



# Tethys Oil's main assets - Oman

15,439

5,808

Block 49

Block 56

			Area,	Tethys		31 Dec 2018 net		Production, net, Q3 2019
	Country	Licence	km²	share	Partners*	2P	2C	(bopd)
Producing Assets	Oman	Blocks 3&4	29,130	30%	CC Energy, Mitsui	25.4	12.5	13,053
Exploration assets	Oman	Blocks 3&4	29,130	30%	CC Energy, Mitsui			

100%

20%

**Tethys Oil** 

Medco Arabia Ltd, Intaj LLC,

Biyaq Oil Field

Services

Pending\*\*

Oman

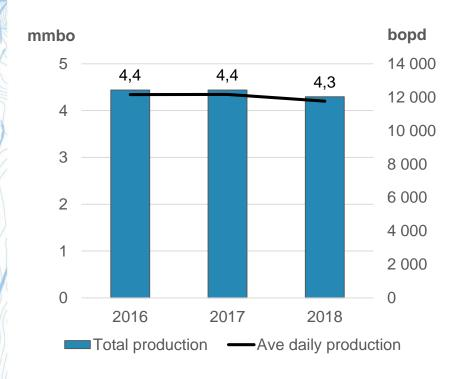
Oman

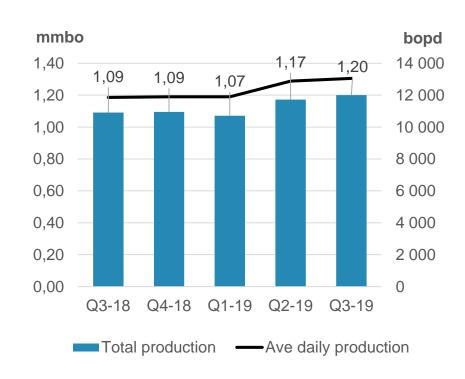


<sup>\*</sup> Operator in bold

<sup>\*\*</sup> Subject to Government approval

### Production, Blocks 3&4

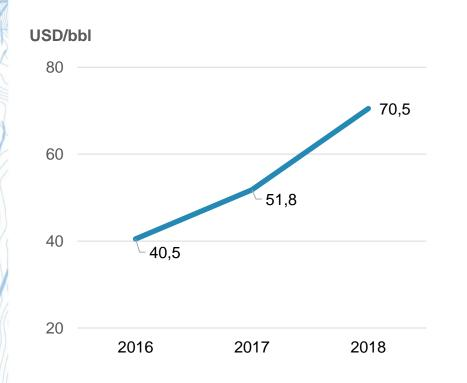




- Record average daily production in Q3-19 of 13,053 bopd up 1% from Q2-19 and 10% from Q3-18
- Increase in production in Q3-19 mainly a result of additional infrastructure on Ulfa EPF, high production from new Shahd wells andmaintenance work on the older fields



# Average achieved selling price per barrel

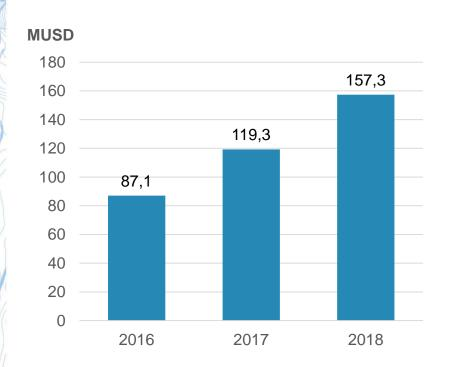


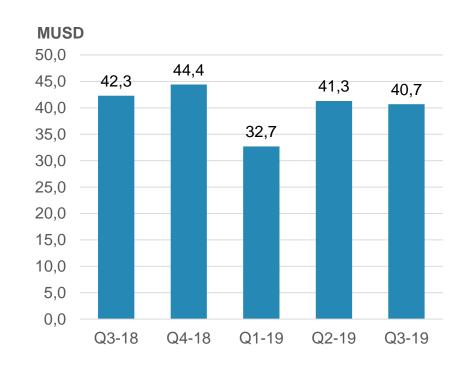


- Average achieved selling price down 4% to USD 65.4/bbl, (Q2-19:USD 67.8/bbl)
- Selling price effective two-month lag to spot price.
- Oil prices seemingly stabilised above USD 60 per barrel



### Revenue and other income

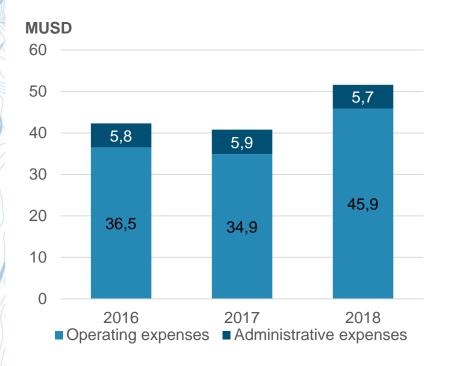


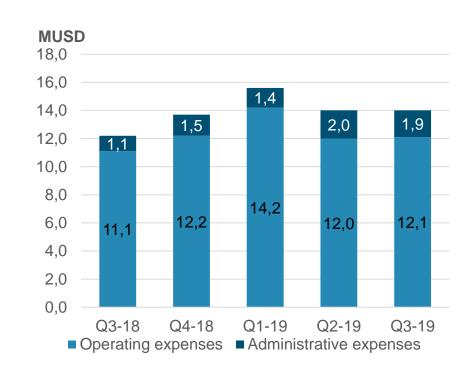


 Q3-19 Revenue and other income amounted to MUSD 40.7, down 1% compared with Q2-19 following lower oil price



### Expenses

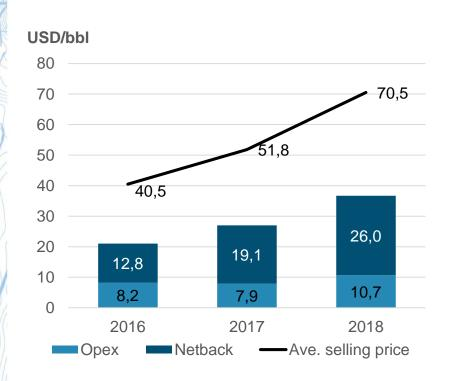




Opex in Q3-19 amounted to MUSD 12.1, in line with MUSD 12.0 in Q2-19



# Opex and Netback\* per barrel (USD/bbl)

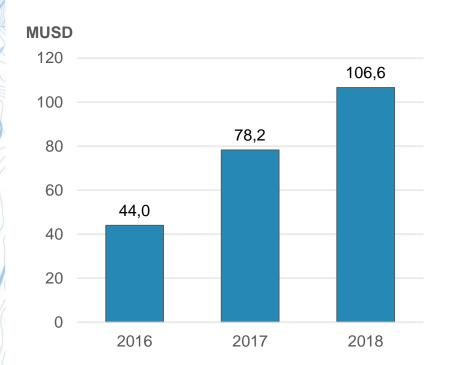


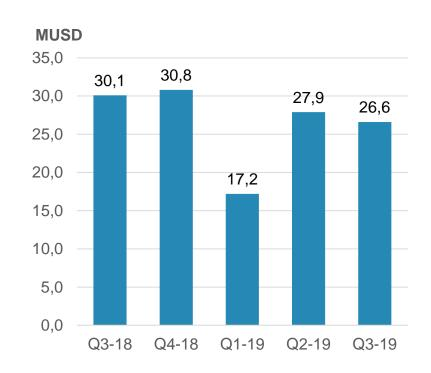


- Netback down 4% in Q3-19 compared with Q2-19 due to lower oil prices
- Lower opex/bbl due to slightly higher production in Q3-19
- Average opex/bbl 2019 expected to be in the region of USD 11 for the remainder of 2019



### **EBITDA**





- EBITDA of MUSD 26.6 in Q3-19, down 5% compared with Q2-19
- EBITDA margin of 65% in Q3-19, compared with 68% in Q2-19



### **Balance Sheet**

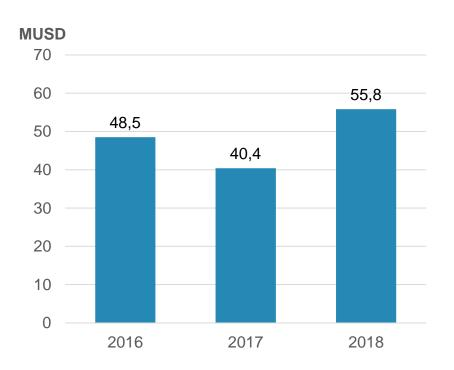
(MUSD)	2019-09-30	2019-06-30	2018-12-31
Net cash	71.9	62.0	73.1
Total assets	296.5	281.1	291.4
Shareholders' equity	273.2	258.3	267.6

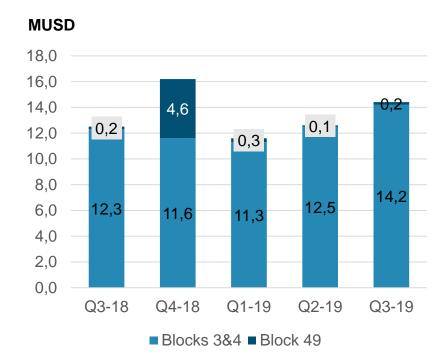
#### **Continued strong cash generation:**

 Operations continue to generate strong cash flows – net cash back over MUSD 70 following record distribution of MUSD 24.9 to our shareholders in Q2-19.



# Oil and gas investments in Blocks 3&4 and 49

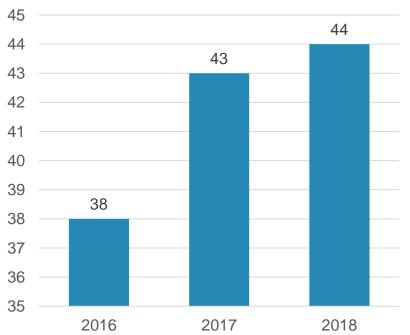


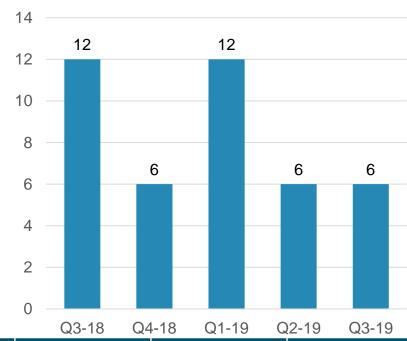


- Investments on Blocks 3&4 in Q3-19 of MUSD 14.2 (MUSD 12.5 in Q2-19)
- Investment on Block 49 in Q3-19 MUSD 0.2 (Q4-18 of MUSD 4.6 following seismic campaign)
- Investment guidance 2019: MUSD 50-55



### Wells on Blocks 3&4





Wells completed Q3-19 (primary purpose)	Ulfa, Samha and Erfan Fields	Farha South	Shahd and Saiwan East	Near and far field exploration	Total
Appraisal/Production	2	-	3	-	5
Water injection	-	-	-	-	-
Water source	-	-	-	-	-
Exploration	-	-	-	1	1
Total	2	-	3	1	6



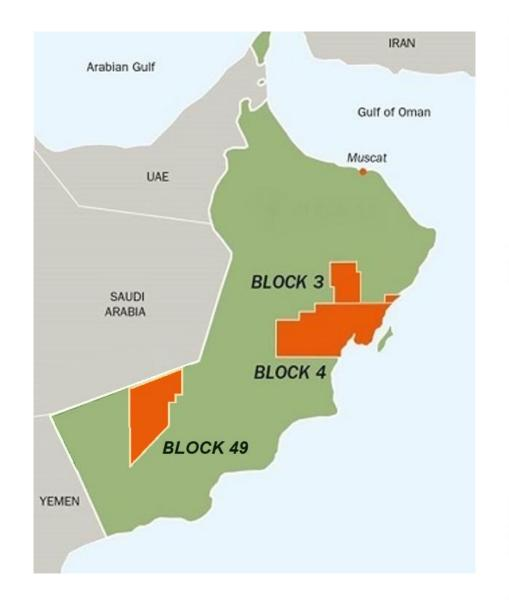
# Operations Q3 2019

#### Blocks 3&4

- Tethys Oil 30%, CCED 50% (operator) and Mitsui 20%
- Acquired 2007
- License valid until 2040
- Total area: 29,130 km<sup>2</sup>

#### Block 49

- Tethys Oil 100% (Operator)
- Signed in Q4-17
- EPSA covers an initial exploration period of 3 + 3 years
- Total area: 15,439 km<sup>2</sup>



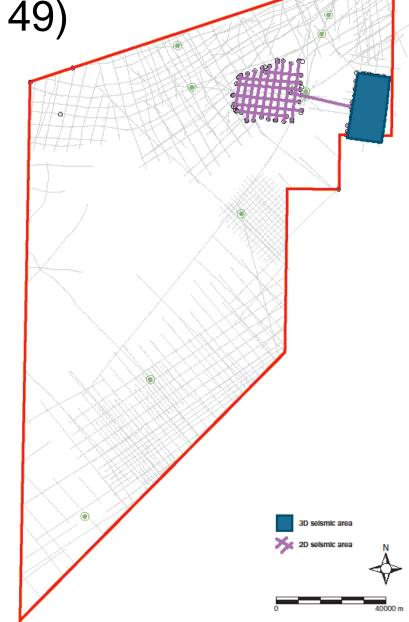


Seismic campaign (Block 49)

 253 km<sup>2</sup> of 3D and 299 km of 2D seismic data were acquired in Q4-18

 Interpretation of all seismic 2D data and most of 3D data completed. One lead in 2D area matured to drillable prospect. Several potential leads identified. Maturation of leads continue in 3D area

- Preparations for exploration drilling ongoing with a view to spud an exploration well in first half 2020
- Tendering for drilling equipment and services, including drilling rig, in progress





# Net production development, Blocks 3&4

#### **BOPD** 14 000 **Production** Guidance 12 000 **2019** 10 000 8 000 6 000 4 000 2 000 0 Sep Aug Jul Aug Oct Nov Dec Jan Feb Mar Apr May Jun Jul Sep Q3-18 Q4-18 Q1-19 Q2-19 Q3-19

- Production guidance 2019: annual ave. net production from Tethys Oil's existing operations during 2019 expected between 12,000-13,000 bopd. Based on YTD production levels, full year production expected to be at higher end of guidance
- Production in Q3-19 amounted to 13,053 bopd and in nine month 2019 to 12,616 bopd



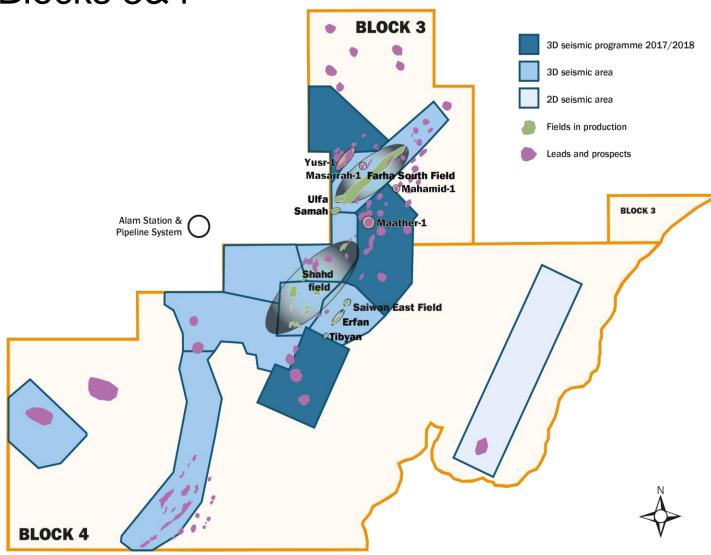
### Reserves and resources at 31 Dec 2018

Development of Reserves, Blocks 3&4 Oman (audited)							
mbo	1P	2P	3P				
Total 31 December 2017	15,559	22,044	32,414				
Production 2018	-4,295	-4,295	-4,295				
Additions and revisions	5,471	7,608	7,765				
Total 31 December 2018 16,735 25,357 35,884							

Contingent Resources Blocks 3&4 Oman (audited)						
mbo	1C	2C	3C			
Total	5,472	12,533	24,767			



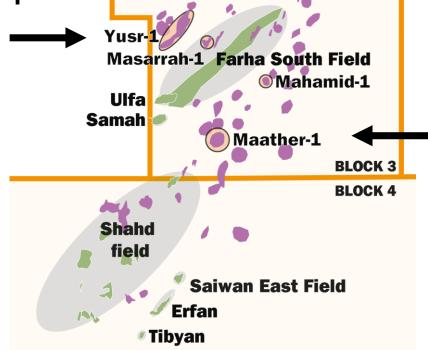
Fields, Discoveries, Leads and Prospects, Blocks 3&4



More than 25 leads and prospects currently mapped



Exploration wells





#### Yusr-1

- Drilling completed in Q3-19
- Good oil shows in Khufai
- Inconclusive test results. To be retested in Q4-19

#### Maather-1

- Spudded in Q3-19. Drilling ongoing
- To test Buah, Khufai and Masirah Bay formations and underlaying formations in the Cryogenian
- Will, if successful, support lead and prospect maturation in this area



# Erfan-5 & -6 appraisal/development wells

- Encountered oil as expected
- Both wells were drilled outside previously drilled area
- Both wells have been connected to the Saiwan East production facility

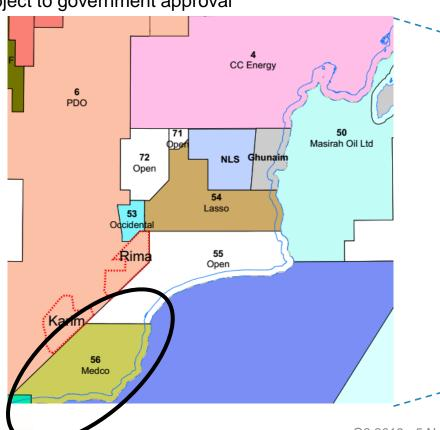


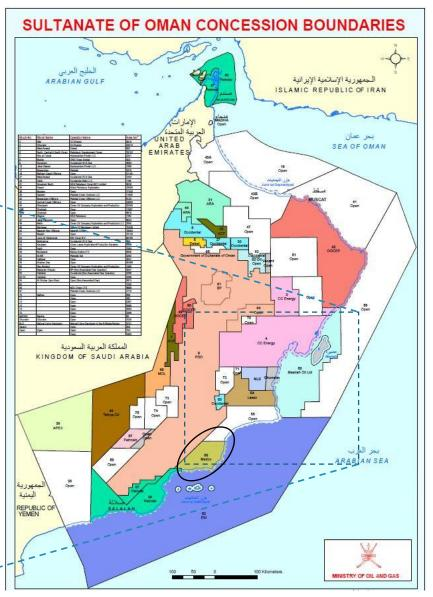


### Block 56

Block 56, Onshore Oman

- Area: 5,808 km2
- Located some 200 km south of Blocks 3&4
- Partners after farm in; Medco Arabia Ltd (50% and operator), Intaj LLC (25%) Tethys Oil (20 %) Biyaq Oil Field Service (5%)
- Subject to government approval





# Appraisal with excellent exploration potential

- 11 wells drilled to date, all but one have encountered oil or oil shows
- No well has been determined commercial.
- Current operator has drilled three of these wells
- Work programme to flow test up to three wells is currently being prepared
- Situated at the intersection of different geological provinces including geology familiar from Blocks 3&4
- Multiple play concepts, both proven and unproven





### Outlook

#### Blocks 3&4:

- Testing of exploration well Yusr-1
- Exploration well Maather-1 ongoing
- Third exploration well scheduled for Q4

#### Block 49:

- Prospect identified
- First exploration well planned to be drilled in first half 2020

#### Block 56:

- Flow test of three wells that have already been drilled
- Maturation of leads continues on all blocks
- 2019 production guidance unchanged at 12,000-13,000 bopd



### Important notice

This presentation and the information contained herein is being presented by the Company.

This presentation and the information contained herein do not constitute an offer to sell or invitation to purchase or subscribe for any securities, commodities or instruments or related derivatives, nor do they constitute an offer or commitment to lend, syndicate or arrange a financing, underwrite or purchase or act as an agent or advisor or in any other capacity with respect to any transaction, or commit capital, or to participate in any trading strategies, and they do not constitute any legal, regulatory, accounting or tax advice to the recipient.

This presentation does not purport to be all-inclusive or to contain all the information that prospective investors may desire in analysing and deciding whether or not to hold or transact in the Company's shares. This document was prepared solely for informational purposes. Recipients of this presentation must rely on their own examination of the legal, taxation, financial and other consequences of any possible holding or transaction involving the Company's shares or other securities, including the merits and risks involved. Recipients should not treat the contents of this presentation as advice relating to legal, taxation or other matters and are advised to consult their own professional advisors concerning the acquisition, holding or disposal of shares or other securities in the Company.

This document was prepared and the analyses contained in it based, in part, on certain assumptions made by and information obtained from the Company, its directors, officers, employees, agents and/or affiliates. In addition, certain information contained in this presentation has been obtained from third parties and published sources prepared by such third parties that the Company has deemed to be relevant. However, neither the Company nor any of its affiliates, officers, employees or agents accepts or assumes any responsibility, obligation or liability (whether direct or indirect, in contract, tort or otherwise) and makes no representation or warranty, express or implied, for the contents of this presentation or any oral information provided in connection herewith, including its accuracy, completeness or verification for any other statement made or purported to be made by any of them, or on their behalf. Nothing in this presentation is, or shall be relied upon as, a representation or promise made, whether as to the past, present or future.

This presentation contains forward-looking statements that reflect the Company's current views with respect to certain future events and potential financial performance. Although the Company believes that the expectations reflected in such forward-looking statements are reasonable, no assurance can be given that such expectations will materialise. Accordingly, results could differ materially from those set out in the forward-looking statements as a result of various factors, whether or not outside the control of the Company. To the extent that this presentation contains opinions, estimates, forecasts or other forward looking statements, no guarantees or undertakings that these are correct or complete are given by the Company or any of its members, advisors, officers or employees or any other person. Forecasts and assumptions which are subject to economic and competitive uncertainty are outside such person's control and no guarantee can be given that projected results will be achieved or that outcomes will correspond with forecasts. You should not place undue reliance on the forward-looking statements. Forward-looking statements speak only at the date of this document and the Company does not undertake any obligation to publicly update or revise any information contained herein. Information in this presentation may be changed, added to or corrected without advance notification.

This document may contain terms, phrases and trademarks that are proprietary and the Company recognizes and acknowledges that all trademarks are copyrighted, belonging to their respective owners.

This presentation as well as any other information provided by or on behalf of the Company shall be governed by Swedish law. Any dispute, controversy or claim arising out of or in connection with such information or related matters shall be finally settled by arbitration in accordance with the Arbitration Rules of the Arbitration Institute of the Stockholm Chamber of Commerce. The place of arbitration shall be Stockholm and the language to be used in the arbitration proceedings shall be English





# **Tethys Oil**Q4 2019 Will be published 11 February 2020

