


FOURTH QUARTER & YEAR-END 2022

Magnus Nordin, Managing Director, Petter Hjertstedt, CFO, 7 February 2023





Highlights Q4 & FY 2022

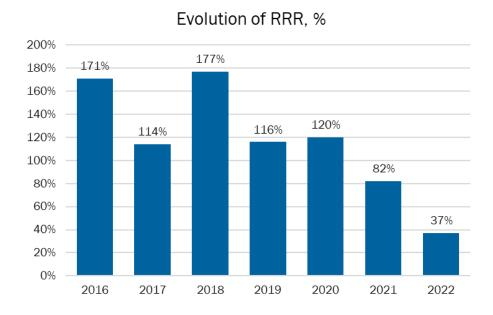
Q4 2022

- Production of **9,441 bopd** (9,788 in Q3)
- Revenue and other income: MUSD 43.2 (40.9) and EBITDA: MUSD 27.8 (27.0)
- Fahd prospect maturation completed 3 prospects with combined prospective resources volume of 184 mmbo (Pmean)
- Start of Al Jumd extended well test, slated for December 2022, now set to end of February 2023 due to issues with the certification of fiscal meter

FY 2022

- Production of 9,940 bopd (11,136 in 2022)
- Revenue and other income: MUSD 156.5 (112.7) and EBITDA: MUSD 99.1 (61.4)
- Significant activity on Block 56, 5 wells drilled and acquisition of over 2,000 sq km of 3D seismic
- Significant investments coupled with MUSD 24 shareholder returns financed from almost MUSD 100 of operating cash flow and cash on hand ending the year with MUSD 41.5 in the bank
- Year-end 2P reserves 23.9 mmbo with 37 percent internal reserve replacement ratio

Reserves & Resources year-end 2022



- 37% RRR (Reserve replacement ratio)
- Conversion of contingent resources the main driver of 2P additions
- Positive 2P revisions mainly on Farha and Saiwan offset the negative effects on Shahd and Anan
- No contribution from exploration to 2P or 2C
- Conversion of contingent resources to reserves explain decline in 2C

mbo	1P	2P	3P
Total 31 December 2021	16,645	26,174	38,449
Production 2022	-3,628	-3,628	-3,628
Additions and revisions	1,023	1,356	1,390
Total 31 December 2022	14,040	23,901	36,211
Reserve replacement ratio, %	28%	37%	38%

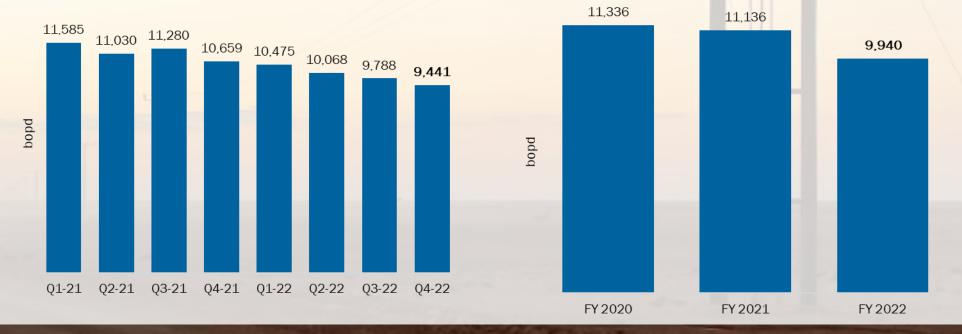
Contingent Resources Blocks 3&4 Oman (audited) 31
Dec 2022

mbo	1C	2C	3C
Total	4,994	14,623	31,089



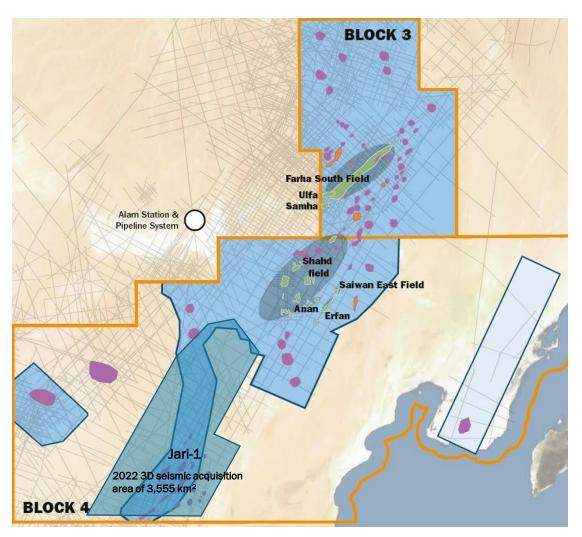
TETHYS OIL Production on Blocks 3&4

- Q4 production of 9,441 bopd, ~3% lower than in Q3, 2022 production of 9,440 bopd, 10.7% lower than in 2021
- Multiple factors causing poor production development in 2022
 - Constraints in surface processing facilities, particularly in water handling and flow lines
 - Underperformance of Anan field and certain key development wells
- Remedial actions ongoing throughout the year; production assurance and asset integrity projects as well as increased drilling following the addition of a fourth drilling rig



More exploration wells on Blocks 3&4 in 2023

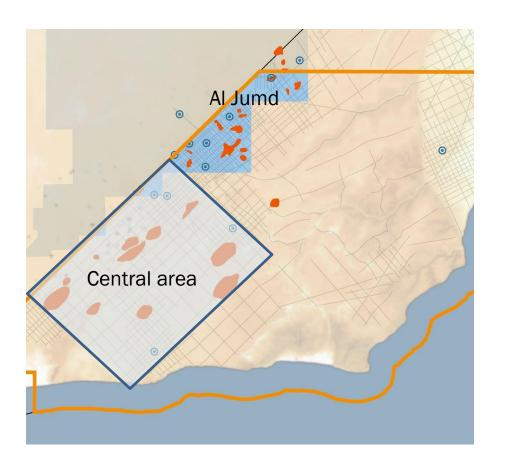
- Only two exploration wells drilled in 2022 - Hamdah-1 (Q1) and Ahad-1 (Q4), were both dry.
- In total, 4 exploration wells and 6 appraisal wells planned in 2023
 - 3 exploration wells to commence already in Q1
- Most notable, the Jari-1 exploration well to be drilled in early 2023 in southern area of Block 4, in an area with significant potential
- Seismic campaign to cover a significant part of Block 4 is progressing and is expected to be completed by May 2023





Block 56 exploration focus on Central area

- Based on legacy 2D seismic and previously drilled wells the area is estimated to hold a potential of 50 million barrels of unrisked resources
- Processing of the 2,000 km² 3D seismic data acquired in Q1 22 is nearing completion with interpretation ongoing in parallel
- Prospect maturation and selection to be completed by the end of Q2
- An exploration well is planned for Q3 2023





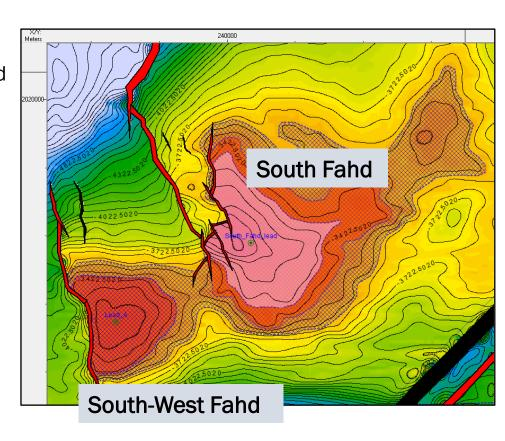
Block 58: Prospect maturation on Fahd complete

- Prospect maturation in the Fahd area was completed in Q4
- Three drillable prospects identified with a combined unrisked prospective resource potential of 184 mmbo
 - Fahd
 - Fahd South
 - Fahd South-West
- One of the prospects will be selected for exploration drilling in Q3

South Lahan

- Processing of the 450 km2 3D seismic near completion with interpretation work started.
- Drillable prospects expected by the end of Q2.

12-month extension of the initial exploration phase approved in January 2023.



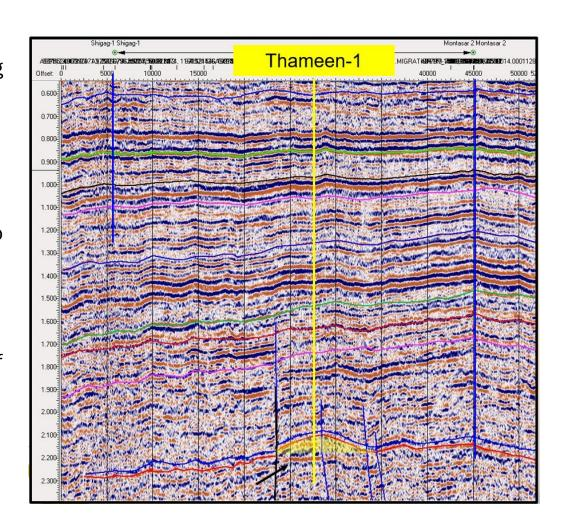
Prospective Resources in Fahd

• Three high potential prospects with targets across three formations

		STOIIP (MMbbls)			RECOVERABLE (MMbbls)				RISKED		
											Pmean REC
PROSPECT	FORMATION	P90	P50	P10	Pmean	P90	P50	P10	Pmean	Pg	(MMbbls)
Fahd South	Ara	26.3	99.5	289.6	135.0	4.6	18.8	60.8	27.1	0.18	4.9
	Buah	70.7	240.9	653.9	310.8	12.3	45.4	135.3	62.1	0.21	13.0
	Khufai	26.5	126.4	380.5	171.8	4.8	23.9	77.7	34.2	0.24	8.2
Fahd South-West	Ara	5.8	20.3	51.7	25.4	1.0	3.8	10.9	5.1	0.18	0.9
	Buah	14.8	42.8	94.5	49.9	2.5	8.0	20.0	10.0	0.21	2.1
	Khufai	5.6	22.7	61.1	29.0	1.0	4.3	12.7	5.8	0.24	1.4
Fahd	Buah	23.3	89.5	251.4	118.0	4.0	16.7	52.2	23.6	0.16	3.8
	Khufai	11.5	57.3	189.3	83.3	2.0	10.6	38.7	16.5	0.19	3.1

Block 49: Thameen-1 re-entry and re-test

- Thameen-1 was drilled in 2021 with logs indicating a >30-metre hydrocarbon bearing zone in the Hasirah sandstone formation
- Tests were unable to establish hydrocarbon flows to the surface due to tight reservoir proving virtually impermeable despite good porosity
- Objective of the 2023 work programme is to attempt to establish oil flows from the vertical hole by the way of hydraulic fracturing
- Current focus on hydraulic fracturing design, site preparation and procurement of services and items
- Re-entry and re-test operations planned for Q2
- Successful test could turn the inconclusive Thameen-1 well into a discovery







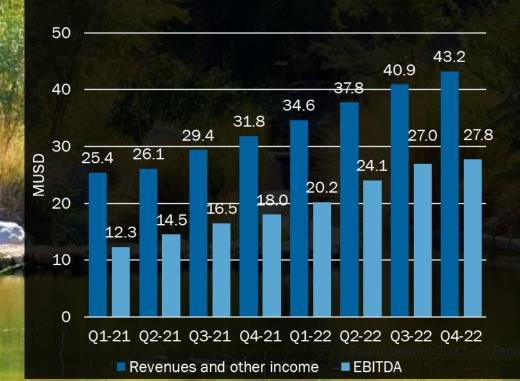
Financial highlights for Q4 and FY 2022

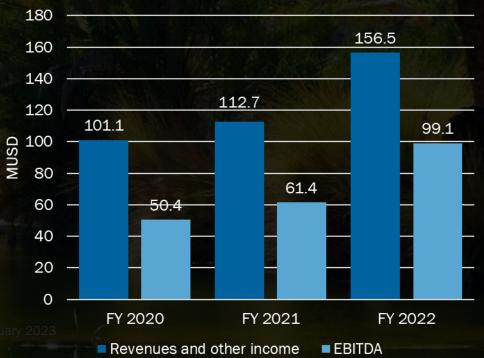
Q4-22

- Achieved Oil Price USD 93.3 (107.3) per barrel
- Revenue and other income: MUSD 43.2 (40.9)
- EBITDA: MUSD 27.8 (27.0)
- Net Cash of MUSD 41.5

FY 2022

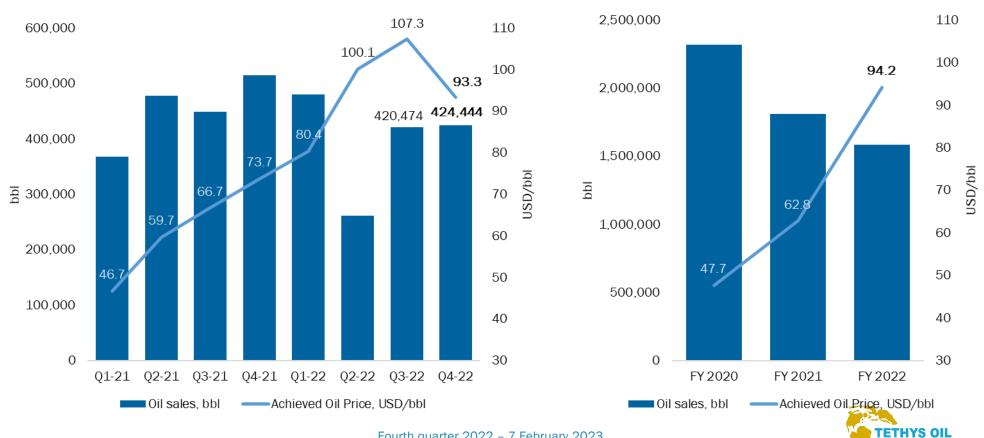
- Achieved Oil Price USD 94.2 (62.8) per barrel
- Revenue and other income: MUSD 156.5 (112.7)
- EBITDA: MUSD 99.1 (61.4)
- Investments in O&G properties: MUSD 89.1 (35.2)
- Free Cash Flow MUSD -2.3 (29.7)





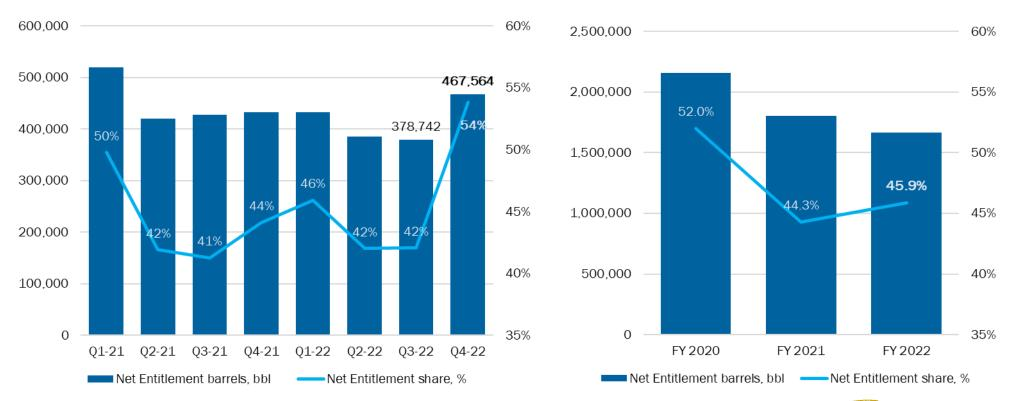
Q4 oil sales flat with lower achieved prices

- Oil sales in Q4 up slightly compared to Q3
- Q4 Achieved oil price: USD 93.3 per barrel, down from USD 107.3 per barrel



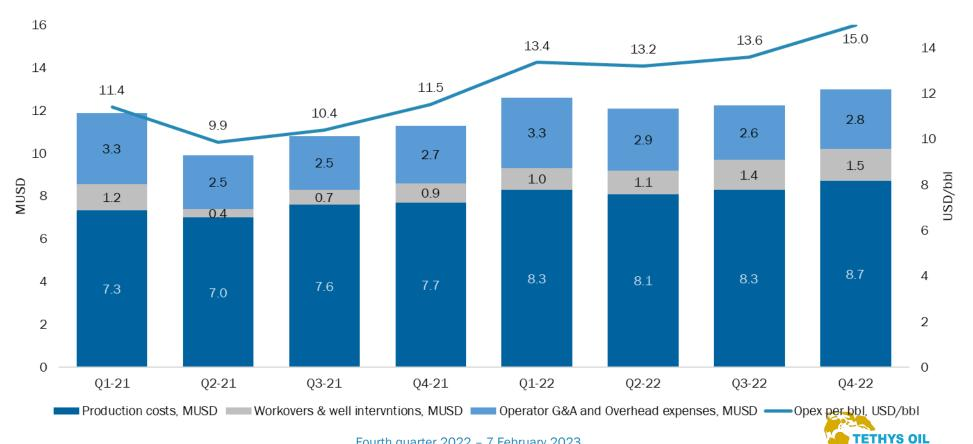
Net Entitlement driven by cost oil and oil prices

- Net Entitlement barrels increased significantly in Q4 driven by increased cost oil and lower Average OSPs
 - Net entitlement share 54%



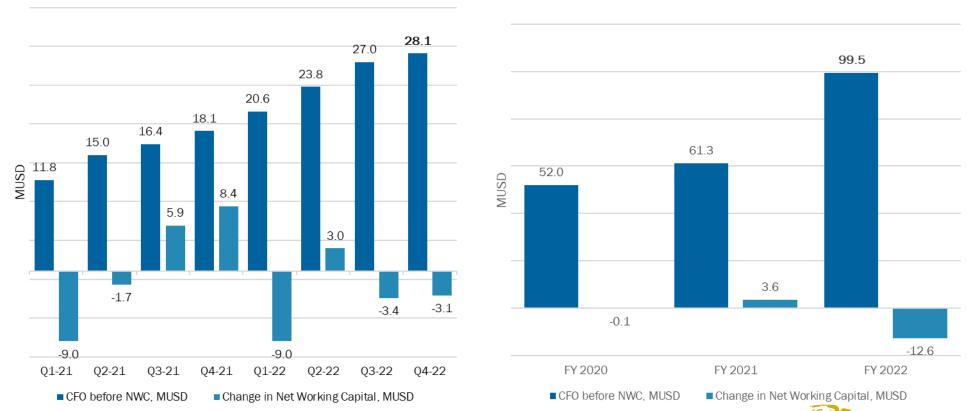
Opex per barrel impacted by lower production

- Q4 operating expenditure increased across all categories
- Increased cost of energy, consumables and maintenance main drivers behind cos increase
- Opex per barrel reached USD 15 with lower production and cost increases driving it in equal measure



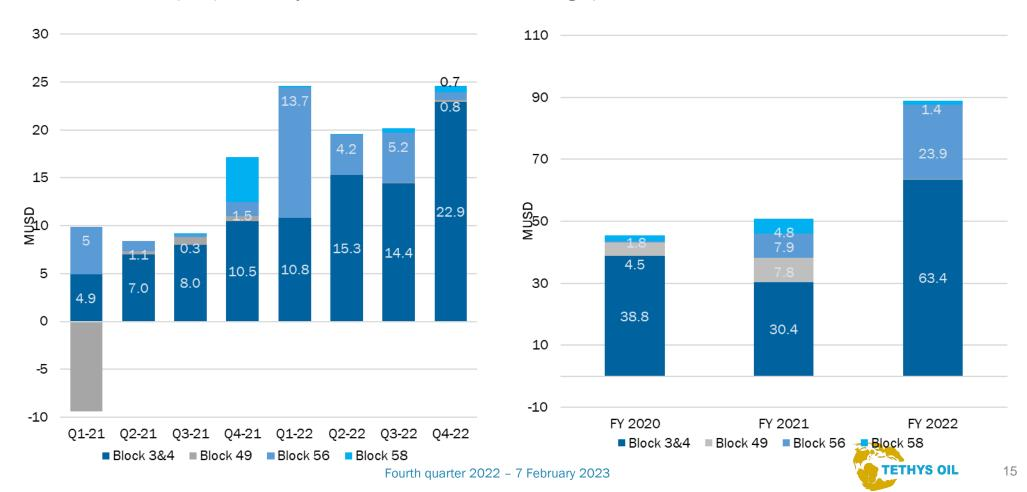
Continued growth in cash flow from operations

- Quarterly Operating cash flow before changes in working capital steadily increasing
- 2022 operating cash flow highest since 2018



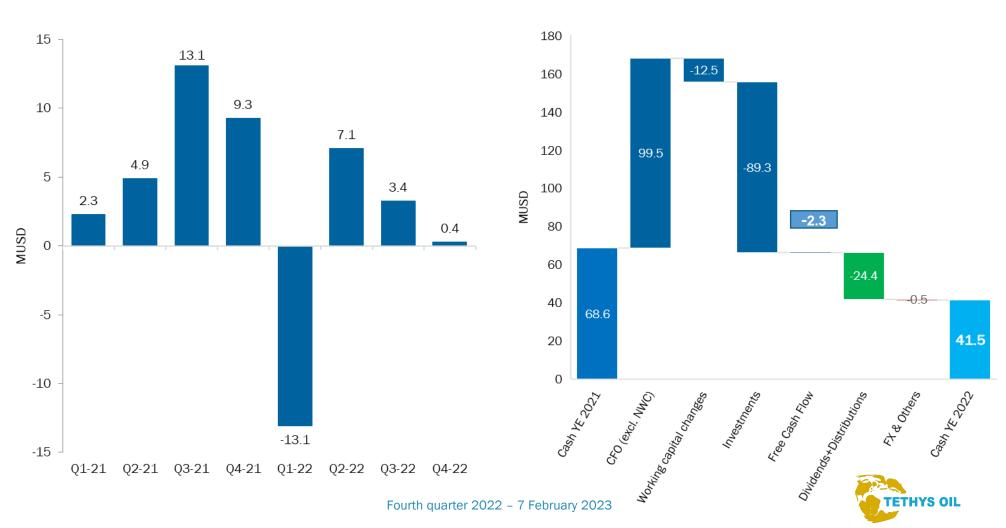
Investments reflect high operational activity

- Total investments in Oil & Gas properties in Q4 amounted MUSD 24.6 (Q3: MUSD 20.2), driven by Blocks 3&4
- Block 3&4 capex pushed by increased seismic and drilling spend

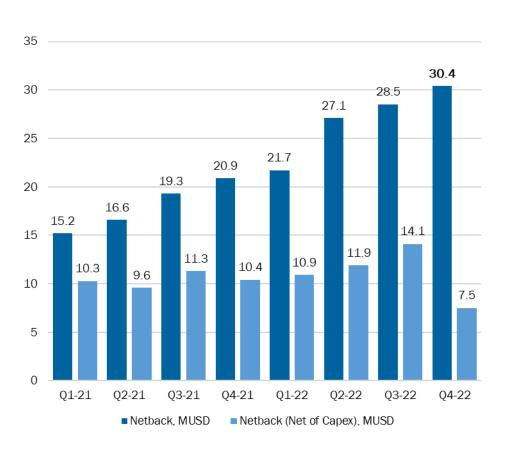


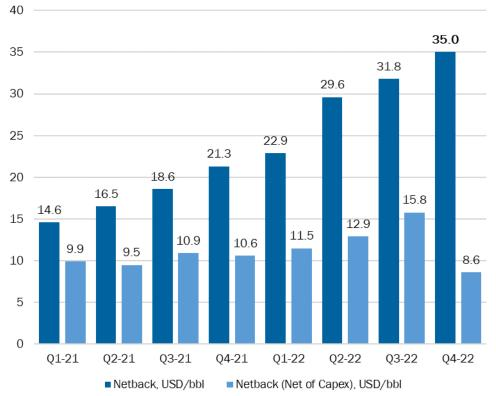
Free cash flow for Q4 and FY 2022

• Free cash flow in Q4 of MUSD 0.4 (Q3: MUSD 3.4), with significant capex covered by operating cash flows



Netback trend shows Blocks 3&4 profitability







Oil price in Q4-22 and Q1-23

Q1-23 OSPs reflect downward trend in oil prices in the market from November 2022 to January 2023



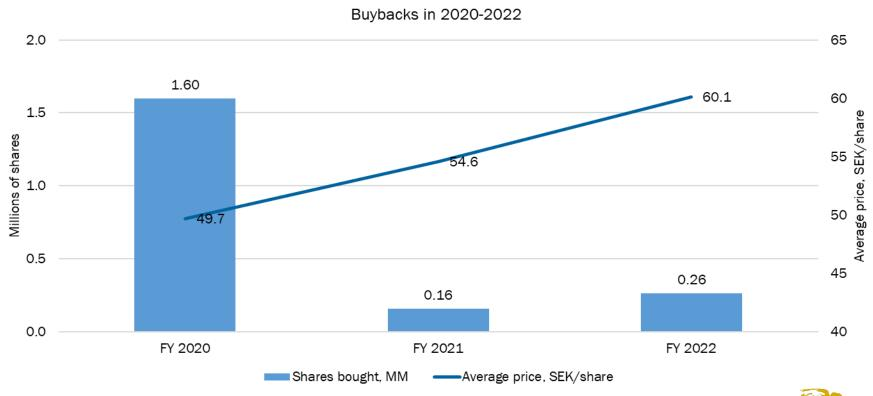
Dividend proposal

- The board of directors proposes ordinary dividends of SEK 2.0 per share (2021: SEK 2.0) and extraordinary distribution of SEK 3.0 per share (2021: SEK 5.0) by way of redemption.
- The SEK 3.0 distribution by way of redemption will be performed after the AGM
- The SEK 2.0 ordinary dividend will be paid in November
- The split in timing of the two payments smoothens out yield and cash flow impact



Share buybacks complement dividends

- Buyback has restarted in Q3-22 and continued until YE 2022
- Totally 263,678 shares have been purchased since AGM 2022
- As of YE 2022, 738,351 shares have been held in treasury (2.2% of shares outstanding)



2023 Production and financial guidance

- Production for the full year 2023 expected to be 9,000 10,000 barrels of oil per day
- Operating expenditures expected to be in the USD 14.5 (+/- 1.0) per barrel range for the full year
- Investments in oil & gas assets for a total of MUSD 85-95
- Investments will be financed by the company's cash flow from operations and available cash

	Investments (MUSD)	Comments
Block 3&4	65-75	47 wells to be drilled and increased facility investments for power generation and water handling.
Block 49	1.5	Re-entry and retesting of Thameen-1 including hydraulic fracking
Block 56	8.0	One exploration well in central area
Block 58	10.5	One exploration well in Fahd area
Total	85-95	





Strong financial year 2022 sets the stage for exploration focused 2023

- The extended well test on the Al Jumd discovery to start late February or early March - looks to establish resource volumes, production capacity and commerciality for the discovery
- Exploration well on Fahd area on Block 58 planned for Q3
- Fahd area prospects has the potential significantly increase reserve base, estimated risked prospective resources of 26.1 mmbo, 4.4 mmbo and 6.9 mmbo for Fahd South, Fahd South-West and Fahd respectively.
- Exploration drilling on Block 56 planned for late Q3 following completed prospect maturation in Q2
- Re-entry and re-testing of Thameen-1 on Block 49, planned for Q2 a successful test could turn inconclusive well into a discovery
- Increased drilling including exploration with the aim of production turnaround on Blocks 3&4



Financial Calendar 2022-2023

- Report for the first quarter 2023 (January March 2023) on 9 May 2023
- The Annual General Meeting is to be held in Stockholm on 10 May 2023
- Report for the second quarter 2023 (January June 2023) on 8 August 2023
- Report for the third quarter 2023 (January September 2023) on 7 November 2023

Important notice

This presentation and the information contained herein is being presented by the Company.

This presentation and the information contained herein do not constitute an offer to sell or invitation to purchase or subscribe for any securities, commodities or instruments or related derivatives, nor do they constitute an offer or commitment to lend, syndicate or arrange a financing, underwrite or purchase or act as an agent or advisor or in any other capacity with respect to any transaction, or commit capital, or to participate in any trading strategies, and they do not constitute any legal, regulatory, accounting or tax advice to the recipient.

This presentation does not purport to be all-inclusive or to contain all the information that prospective investors may desire in analysing and deciding whether or not to hold or transact in the Company's shares. This document was prepared solely for informational purposes. Recipients of this presentation must rely on their own examination of the legal, taxation, financial and other consequences of any possible holding or transaction involving the Company's shares or other securities, including the merits and risks involved. Recipients should not treat the contents of this presentation as advice relating to legal, taxation or other matters and are advised to consult their own professional advisors concerning the acquisition, holding or disposal of shares or other securities in the Company.

This document was prepared and the analyses contained in it based, in part, on certain assumptions made by and information obtained from the Company, its directors, officers, employees, agents and/or affiliates. In addition, certain information contained in this presentation has been obtained from third parties and published sources prepared by such third parties that the Company has deemed to be relevant. However, neither the Company nor any of its affiliates, officers, employees or agents accepts or assumes any responsibility, obligation or liability (whether direct or indirect, in contract, tort or otherwise) and makes no representation or warranty, express or implied, for the contents of this presentation or any oral information provided in connection herewith, including its accuracy, completeness or verification for any other statement made or purported to be made by any of them, or on their behalf. Nothing in this presentation is, or shall be relied upon as, a representation or promise made, whether as to the past, present or future.

This presentation contains forward-looking statements that reflect the Company's current views with respect to certain future events and potential financial performance. Although the Company believes that the expectations reflected in such forward-looking statements are reasonable, no assurance can be given that such expectations will materialise. Accordingly, results could differ materially from those set out in the forward-looking statements as a result of various factors, whether or not outside the control of the Company. To the extent that this presentation contains opinions, estimates, forecasts or other forward looking statements, no guarantees or undertakings that these are correct or complete are given by the Company or any of its members, advisors, officers or employees or any other person. Forecasts and assumptions which are subject to economic and competitive uncertainty are outside such person's control and no guarantee can be given that projected results will be achieved or that outcomes will correspond with forecasts. You should not place undue reliance on the forward-looking statements. Forward-looking statements speak only at the date of this document and the Company does not undertake any obligation to publicly update or revise any information contained herein. Information in this presentation may be changed, added to or corrected without advance notification.

This document may contain terms, phrases and trademarks that are proprietary and the Company recognizes and acknowledges that all trademarks are copyrighted, belonging to their respective owners.

This presentation as well as any other information provided by or on behalf of the Company shall be governed by Swedish law. Any dispute, controversy or claim arising out of or in connection with such information or related matters shall be finally settled by arbitration in accordance with the Arbitration Rules of the Arbitration Institute of the Stockholm Chamber of Commerce. The place of arbitration shall be Stockholm and the language to be used in the arbitration proceedings shall be English.



Tethys Oil AB (publ)

Hovslagargatan 5B SE -111 48 Stockholm

Sweden

Phone: +46 8 505 947 00 Fax: +46 8 505 947 99 E-mail: info@tethysoil.com

For investor relations inquiries: IR@tethysoil.com

WWW.TETHYSOIL.COM